INTERNATIONAL TRX TRTL-30X6

High security burglary and fire resistive safe made of a patented composite material that offers the industry's best and most formidable defensive barrier in its class

• Body

5" thick body made of proprietary barrier alloy is designed to withstand the most sophisticated attacks by tools, torches, or explosives

• Door -

Massive 8¾" door is made with the same high-strengh alloy used to protect the body

• Glass Relocker

A large tempered glass plate protects vital areas of the locking mechanism, and if attacked, the relocker activates, preventing the safe from being opened

• Boltwork

Massive 1½" chrome plated bolts are driven through reinforced chambers using a unique two-way boltwork mechanism

• Locks -

U.L. listed manipulation resistant high strength Group 1 combination lock with spy proof dial is standard. A separate high security auxiliary key lock is also included



FINANCIAL AMUSEMENT

IT HOSPITALITY

GAMING

G RESTAURANTS

JEWELRY

CANNABIS













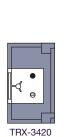


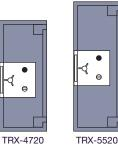


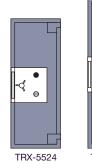


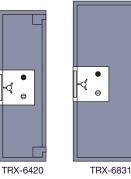
INTERNATIONAL TRX TRTL-30X6

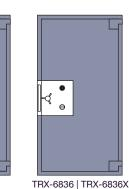
Specifications











 I
 ●

 I
 ●

 I
 ●

 I
 ●

 I
 ■

 I
 ■

 I
 ■

 I
 ■

 I
 ■

 I
 ■

 I
 ■

 I
 ■

 I
 ■

 I
 ■

 I
 ■

 I
 ■

 I
 ■

 I
 ■

 I
 ■

 I
 ■

 I
 ■

 I
 ■

 I
 ■

 I
 ■

 I
 ■

 I
 ■

 I
 ■

 I
 ■

 I
 ■

 I
 ■

 I
 ■

 I
 ■

 I
 ■

 I
 ■

 I
 ■

 I
 ■

Shelves* Model* Interior $H \times W \times D$ (in) Exterior $H \times W \times D$ (in) Weight (lbs) Capacity (cu ft) **TRX-3420** 34 x 20 x 20 461/2 x 32 x 343/4 3,920 7.5 1 **TRX-4720** 47 x 20 x 20 591/2 x 32 x 343/4 4,720 10.5 3 **TRX-5520** 55 x 20 x 20 67½ x 32 x 34¾ 5,185 12.4 3 **TRX-5524** 55 x 24 x 20 671/2 x 36 x 343/4 5,780 14.9 3 **TRX-6420** 64 x 20 x 20 76½ x 32 x 34¾ 14.5 5,980 4 **TRX-6831** 68 x 31 x 20 801/2 x 43 x 343/4 23.9 7.535 4 **TRX-6836X** 68 x 36 x 20 801/2 x 48 x 343/4 8,380 27.7 4 **TRX-6836** 68 x 36 x 26 801/2 x 48 x 403/4 36.0 8,920 4 **TRX-7236** 72 x 36 x 26 841/2 x 48 x 403/4 9.400 38.2 4

* Additional model TRX-2720 is available upon request

Door Swing Dimensions

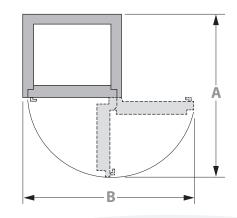
Model*	Dimensions (in)	
	A	В
TRX-3420	621/8	58 ³ / ₈
TRX-4720	621/8	583/8
TRX-5520	621/8	58¾
TRX-5524	68¾	683/8
TRX-6420	621/8	583/8
TRX-6831	73¾	803/8
TRX-6836X	78¾	903/8
TRX-6836	84¾	903/8
TRX-7236	84¾	903/8

All shelves are adjustable. Add 2 in. to depth for handle projection.



All specifications are approximate and subject to change without notice. ©2022 Socal Safe Company. All Rights Reserved 2022-12-20_V05

Door Swing Projections



Learn More at: www.socalsafe.com or call your Socal Safe Security Expert Toll-Free 800-334-6060

Distributed By:

510 Washington Blvd. Montebello, CA 90640 (323) 724-5880 Telephone (800) 334-6060 Toll Free (323) 727-0236 Fax www.socalsafe.com

Protecting the priceless for over 100 years

- BANK EQUIPMENTCASH AUTOMATION
- CASH AUTOWATION
 COMMERCIAL SAFES
- DEPOSITORY SAFES
- GUN SAFES
- HIGH SECURITY SAFES
- INTERACTIVE KIOSKS
- LOCKS & ACCESSORIES
- PAWN SAFES
- RESIDENTIAL SAFES
- SAFE DEPOSIT BOXES
- TELLER LOCKERS
- UTILITY CHESTS
- VAULTS & VAULT DOORS
- NATIONWIDE SERVICE & SUPPORT